

INDUSTRIAL LANDSCAPE

Designer Collection by



THE URGE TO EXPLORE SPACE

Contents

- 5 Intro
- 6 Smoke
- 12 Coal
- 16 Iron
- 22 Wash
- 26 Blur
- 30 Tide
- 34 Brick
- 43 Collection overview
- 44 Colour palettes
- 45 Recolour options
- 49 All the details





The designer

Tom Dixon (OBE). Born in 1959. Self-taught British Designer. Founder of the design brand "Tom Dixon" and Design Research Studio that specialises in high-end concept interiors, large scale installations and architectural design. Museums across the globe have awarded and acquired some of his work, including MoMA, NYC and Centre Georges Pompidou, Paris. With a commitment to innovation and a mission to revive the British furniture industry, he is inspired by the nation's unique heritage to create extraordinary products for everyday use.

The Industrial Landscape collection

London is the departure point for the collection – and for Tom Dixon a whole world of inspiration. Perhaps not the prettiest, nor the most glamorous, but certainly one of the most characterful cities in the world.

Gritty backdrops of railways, tunnels, of factories, workshops and warehouses. Materials so prevalent that they make a huge impact. Imperfect surfaces and materials make up the crumbling industrial landscape while the massive tidal River Thames splits the city in two, and new reflective glass towers begin to dominate the skyline. There is a kind of beautiful pattern of time on a grimy city that has lived a few lives. As materials break, they are repaired creating a new pattern that has its own aesthetic; deconstructed bricks, patinated metal and the grey muddy water of the Thames. A series of patterns and textures that come straight from the building or the erosion process.

The Industrial Landscape collection reinterprets the rough, raw everyday surfaces of the city that are so familiar to Tom Dixon. Each of the seven designs is available as tiles and broadloom and can be recoloured to meet your requirements.


RF52752289 SMOKE

smoke

The coal-powered city with its rich industrial history, production and manufacture.


6







RFM52752289 SMOKE Installation example 8 x 11 tiles






400 cm

Approx. 100 cm

Call and the second		-	000						-		
			- PA	AND IN	A North						
							1	-			
C1	C2	C3	C4	C5	192 ci C6	n C7	C8	C9	C10	C11	
GB4	AC22	GB5	AC21	AC20	GB6	AC19	AC18	GB3	GB2	GB1	

RFM52952271 SMOKE Installation example 4 x 3 tiles



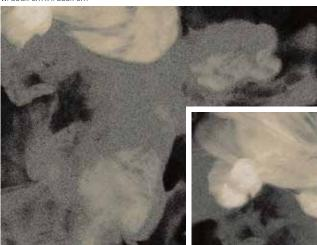
RFM52952270 SMOKE Installation example 4 x 3 tiles

K5295

192 cm Approx. 100 cm					
	Approx. 100 cm				
C1 C2 C3 C4 C5 C6 C7 C8 C9 C10	C11				
GB4 AC22 GB5 AC21 AC20 GB6 AC19 AC18 GB3 GB2	GB1				







RF52952270 SMOKE w: 390.1 cm x l: 585.1 cm

C

GB4

K5295

GB3

RF52952271 SMOKE w: 390.1 cm x l: 585.1 cm


AC46

GB2

AC13

GB1

Floorscape inspiration




RF55001037 COAL



Years of fossilisation produce the dark mysterious substance that powered the Industrial Revolution.











RFM55001037 COAL Installation example 4 x 3 tiles


C1

GB4



C4

C5



RFM55001043 COAL Installation example 4 x 3 tiles

K5500

K5500







RF55001043 COAL w: 390.1 cm x l: 390.1 cm K5500

15


RF55001040 IRON / RF55001038 IRON / RFM52752291 IRON / RF52752291 IRON / RF55001039 IRON



The gradual disintegration of the oxidized metal surface that generates a random hued patination.



RF55001039 IRON







AC15

GB2



RFM55001040 IRON Installation example 4 x 3 tiles

GB12

AC18

GB3

AC14

AC13

GB4

AC28

AC15



RFM55001038 IRON Installation example 4 x 3 tiles


K5500

K5500





RF55001038 IRON w: 390.1 cm x l: 390.1 cm





RFM52752291 IRON Installation example 4 x 3 tiles





RFM55001039 IRON Installation example 4 x 3 tiles

K5500



RF52752291 IRON

AC42

GB5

GB4

AC46

AC43

AC31

GB2

K5275

C3

AC15

C4

GB3

AC30

AC28

K5275



RF55001039 IRON w: 390.1 cm x l: 390.1 cm

RFM52952273 WASH

wash

The constant evolution and regeneration of people, places and ideas from a city in flux.





AC19 GB6

25 GB5

GB4

384 cm



RFM52952275 WASH Installation example 8 x 3 tiles

GB2

AC13

GB1

C5

GB4

C4

GB3

K5295



RFM52952273 WASH Installation example 8 x 3 tiles









K5295

RF52952275 WASH w: 390.1 cm x l: 508 cm





RF52952273 WASH w: 390.1 cm x l: 508 cm

RFM52752290 BLUR II

The distorted city reflections in transient bits of water like puddles and fresh rainfall.








RFM52752290 BLUR II Installation example 4 x 3 tiles K5275





RFM55001042 BLUR II Installation example 4 x 3 tiles K5500



١. C1 C2 C4 C5 C7 NONE GB4 AC13 AC34 AC15 AC51 GB2 AC35 AC28 AC18 GB12

RF55001042 BLUR II w: 390.1 cm x l: 227.1 cm

C13

GB3

C14

AC14

C12


AC23

RF52952278 TIDE

tice

The marks exposed from the motion, sediment and flow of the historic and tidal River Thames.













RFM52952278 TIDE Installation example 4 x 3 tiles

K5295

K5295

RF52952278 TIDE

GB5

w: 390.1 cm x l: 797.6 cm






RFM55001041 BRICK II




Handmade and glazed bricks are the symbol and defining material of the London cityscape.



RFM55001041 BRICK II





384 cm


Installation example 8 x 3 tiles

RFM52752292 BRICK II



C7


GB4



RFM55001041 BRICK II Installation example 8 x 3 tiles


K5500

K5275



RF52752292 BRICK II w: 390.1 cm x l: 48.8 cm








400 cm

Approx. 100 cm




RF55001041 BRICK II w: 390.1 cm x l: 48.8 cm

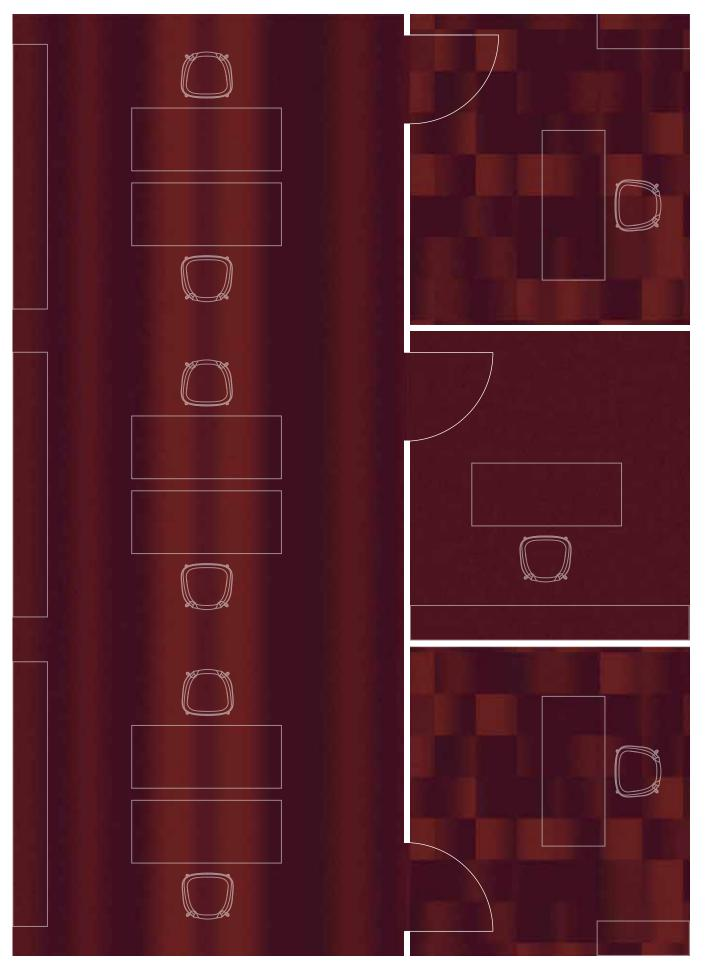
K5500

Approx.

K5275



Floorscape inspiration





Collection overview

GREY

smoke

PURPLE





RFM & RF52752289 Page 8-9

RFM & RF52952270 Page 10 RFM & RF52952271 Page 10

iron

BEIGE







RFM & RF55001038 Page 20 RFM & RF55001040 Page 20

RFM & RF55001039 Page 21

RFM & RF52752291 Page 21

coal

GREY





RFM & RF55001043 Page 15

RFM & RF55001037 Page 15

wash





RFM & RF52952275 Page 24-25 RFM & RF52952273 Page 24-25

BLUE

tide







RFM & RF55001042 Page 29 Page 29



brick II



RFM & RF55001041 Page 38-39



GREY





RFM & RF52952278 Page 33 RFM & RF52952279 Page 33





43

Standard colour palettes

All designs are developed in one of four standard colour palettes as listed below. Each palette has 12 solid base colours (GB1-12) including a large number of accent colours (AC).

GB1 K40501 CB2 K40502 GB3 K40503 GB4 K40504 GB5 K40505 GB6 K40506 GB7 K40507 GB8 GB9 K40509 GB10 K40510 GB11 K40511 GB12 K40512

K5500 BASE COLOUR PALETTE

K5500 ACCENT COLOURS for use in areas of max. 50 x 50 cm

AC13	AC14	AC15	AC16	AC17	AC48	AC49	AC50	AC51	AC52
AC18	AC19	AC20	AC21	AC22	AC53	AC54	AC55	AC56	AC57
AC23	AC24	AC25	AC26	AC27	AC58	AC59	AC60	AC61	AC62
AC28	AC29	AC30	AC31	AC32	AC63	AC64	AC65	AC66	AC67
AC33	AC34	AC35	AC36	AC37	AC68	AC69	AC70	AC71	AC72
AC38	AC39	AC40	AC41	AC42	AC73	AC74	AC75	AC76	AC77
AC43	AC44	AC45	AC46	AC47					

K5220 BASE COLOUR PALETTE

GB1		GB3	GB4
A20041		A20043	K20044
GB5	GB6	GB7	GB8
K20045	K20046	K20047	K20048
GB9	GB10	GB11	GB12
K20049	K20050	K20051	K20012

K5220 ACCENT COLOURS for use in areas of max. 50 x 50 cm

AC43	AC44	AC45	AC46	AC47	AC63	AC64	AC65	AC66	AC67
AC48	AC49	AC50	AC51	AC52	AC68	AC69	AC70	AC71	AC72
AC53	AC54	AC55	AC56	AC57	AC73	AC74	AC75	AC76	AC77
AC58	AC59	AC60	AC61	AC62					

K5275 BASE COLOUR PALETTE

GB1	GB2	GB3	GB4		
K28328	K28329	K28378	K28374		
GB5	GB6	GB7	GB8		
K28366	K28364	K28380	K28379		
GB9	GB10	GB11	GB12		
K27886	K28360	K28367	K28368		

$K5275\,$ ACCENT COLOURS for use in areas of max. 50 x 50 cm

AC13	AC14	AC15	AC16	AC17	AC33	AC34	AC35	AC36	AC37
AC18	AC19	AC20	AC21		AC38	AC39	AC40	AC41	AC42
AC23	AC24	AC25	AC26	AC27	AC43	AC44	AC45	AC46	AC47
AC28	AC29	AC30	AC31	AC32					

K5295 BASE COLOUR PALETTE



K5295 ACCENT COLOURS for use in areas of max. 50 x 50 cm

AC13	AC14	AC15	AC16	AC17	AC33	AC34	AC35	AC36	AC37
AC18	AC19	AC20	AC21	AC22	AC38	AC39	AC40	AC41	AC42
AC23	AC24	AC25	AC26	AC27	AC43	AC44	AC45	AC46	AC47
AC28	AC29	AC30	AC31	AC32					

Recolour steps

SELECT DESIGN


RF52952278





CHANGE COLOUR OF BACKGROUND






CHANGE PATTERN COLOUR

Choose between GB1-12 and accent colours from the same colour palette as used for background

EF16102-101













All the details

Technical specifications

The Industrial Landscape collection features seven design themes. Each of them is available as carpet tiles as well as broadloom creating different expressions within the same design theme. Tiles and broadloom can be mixed together or combined with other ege collections to get a truly unique flooring solution for not only one room but also for projects with several spaces.

- 7 designs
- Recolour options (see page 45)
- Tiles and broadloom
- 6 standard qualities available for tiles (see specifications at egecarpets.com)
- 9 standard qualities available for broadloom (see specifications at egecarpets.com)
- Minimum order from 40 m² for tiles
- No minimum order requirements for broadloom
- Undisputed performance standard EN 1307
- Performance classification to fit any need; extra heavy use
- 24-hour sample service
- Dispatch within 2 weeks from receipt of order

The green choice

All carpet tiles from the Industrial Landscape collection have the patented Ecotrust felt backing. This is an innovative production technique turning used water bottles into a soft, yet strong and highly durable PET felt that also holds great acoustic performance. The Ecotrust backing is Cradle to Cradle™ certified signifying that it is one of the most environmentally friendly tile backings on the market.

Combined with the Highline 1100, Loop or Carré face quality made of regenerated and regenerable ECONYL® yarns, the product is a 100% green choice. ECONYL® yarns are produced from mainly used fishing nets that are reborn as strong, hardwearing yarns for textile flooring.





BY APPOINTMENT TO THE ROYAL DANISH COURT ege carpets a/s

thanks

Tom Dixon · Helene Bangsbo Andersen, Creative Director Tom Dixon · Micaela Silva, Senior Designer Tom Dixon · Karen Nybo, Designer ege · Susanne Lykke, Visual Communication Manager ege · Mikkel Mortensen, Photographer Yellows · Lene Ronfeldt, Interior Stylist

